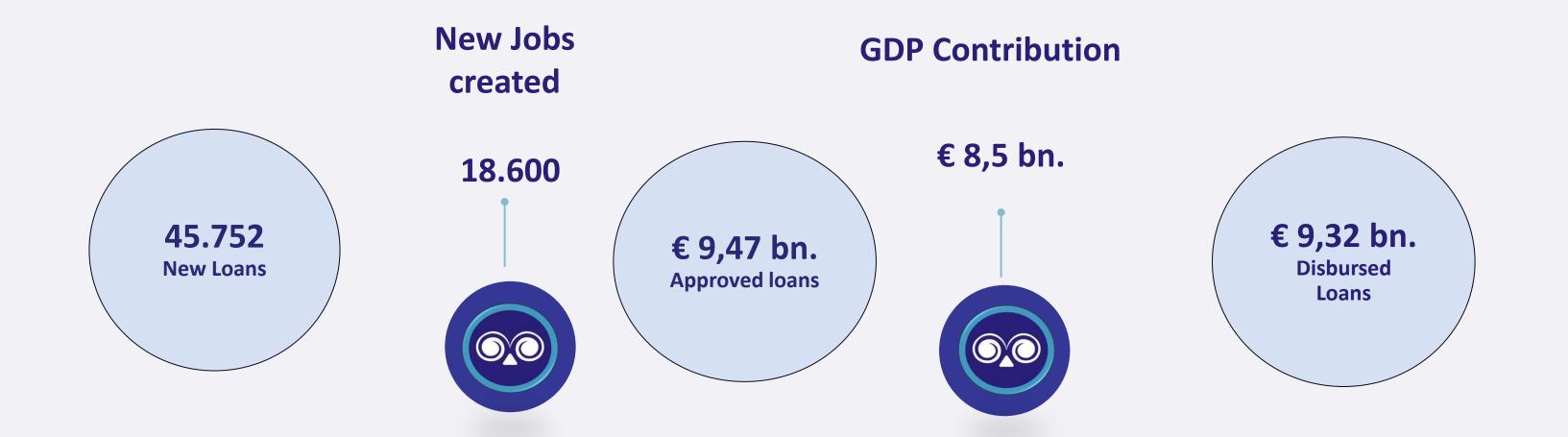


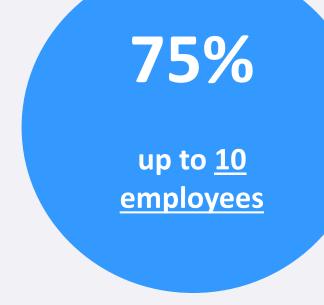
Navigating the Path to Growth & Sustainability for SMEs



Development impact since 2019







81%

up to <u>EUR2</u> <u>million Turnover</u>

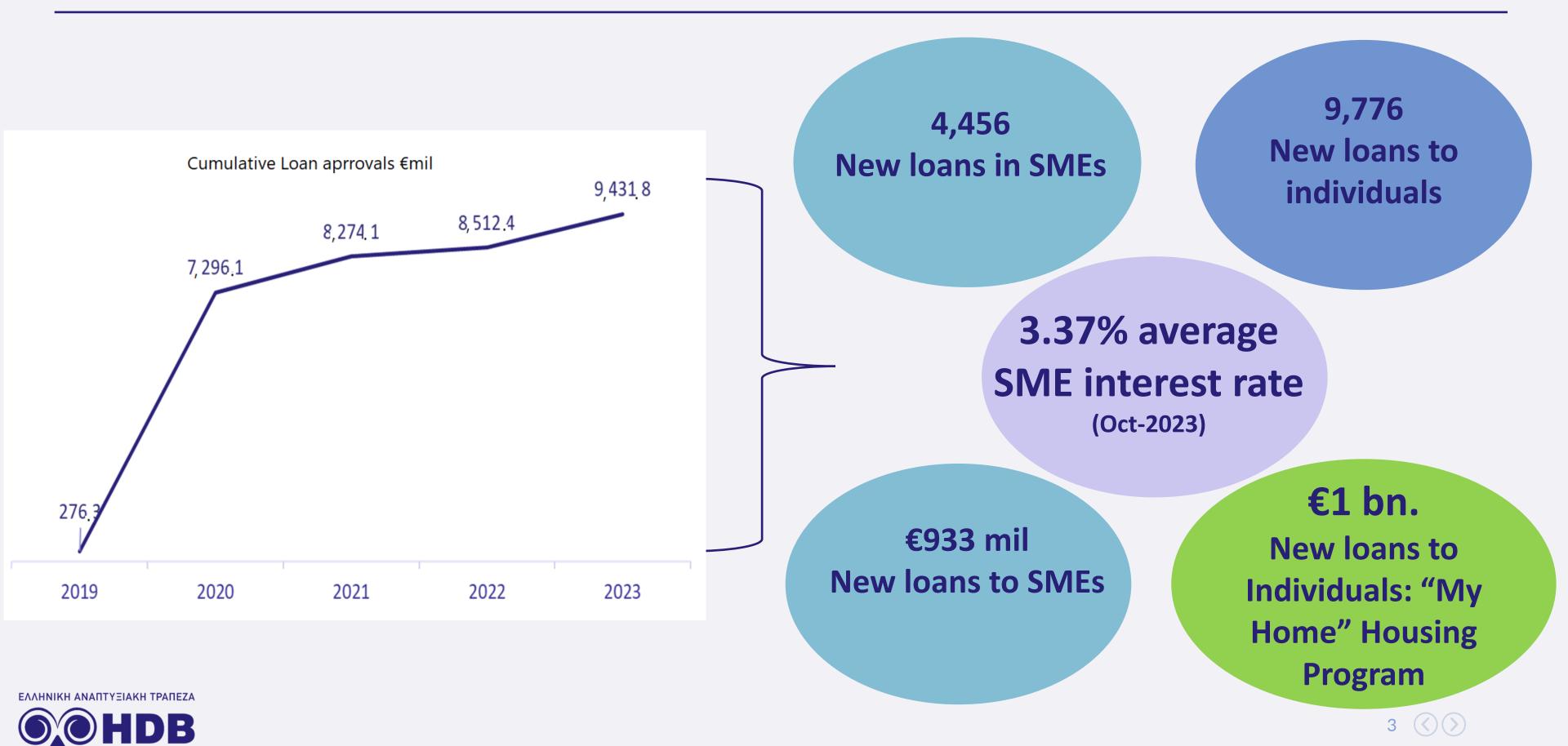
- ➤ 90% of the loans were given to beneficiaries in highly relevant sectors for the green transition.
- ➤ More than 50% of the loans were given to beneficiaries in very highly relevant sectors.

IOBE, January 2024

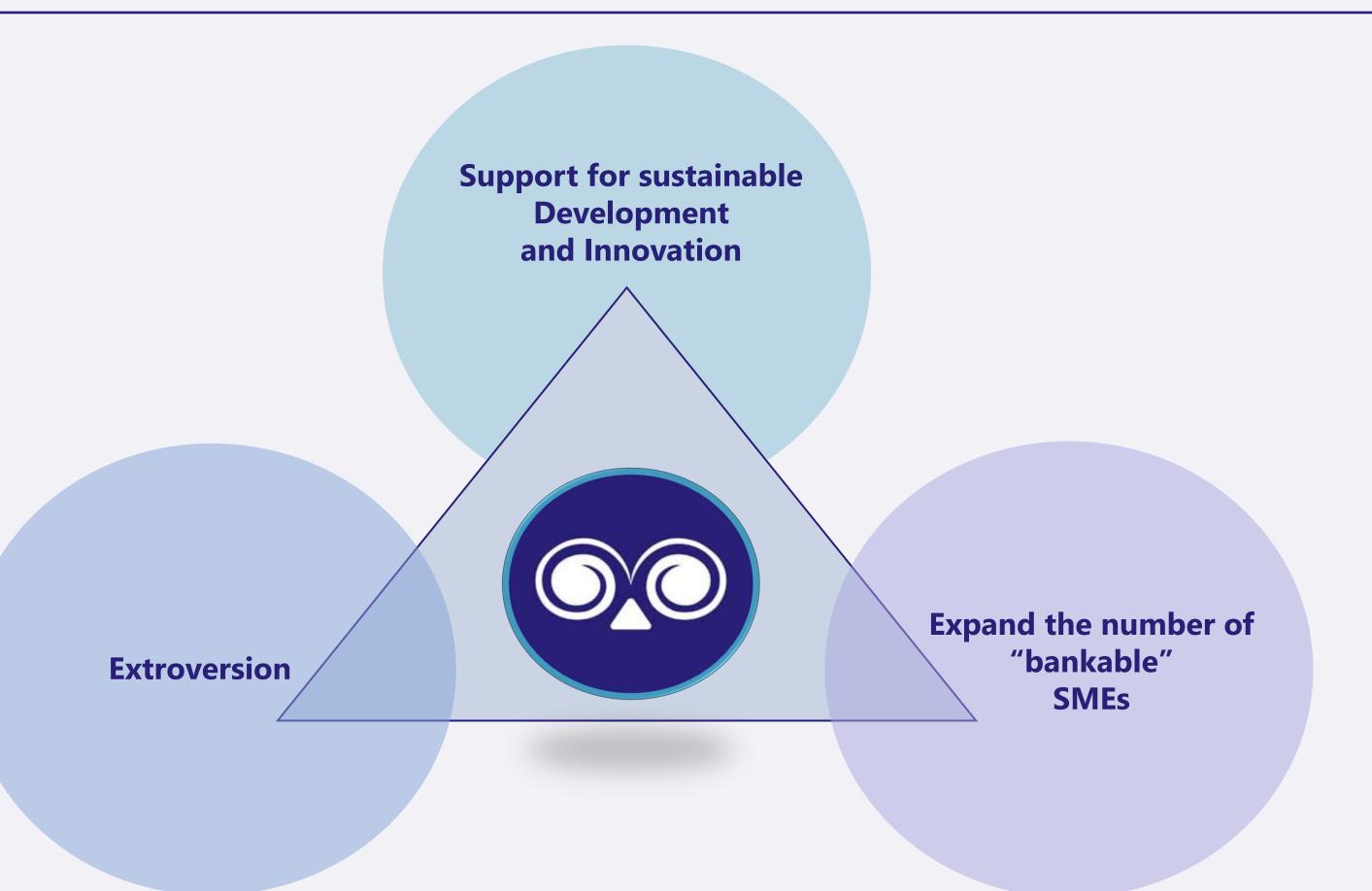




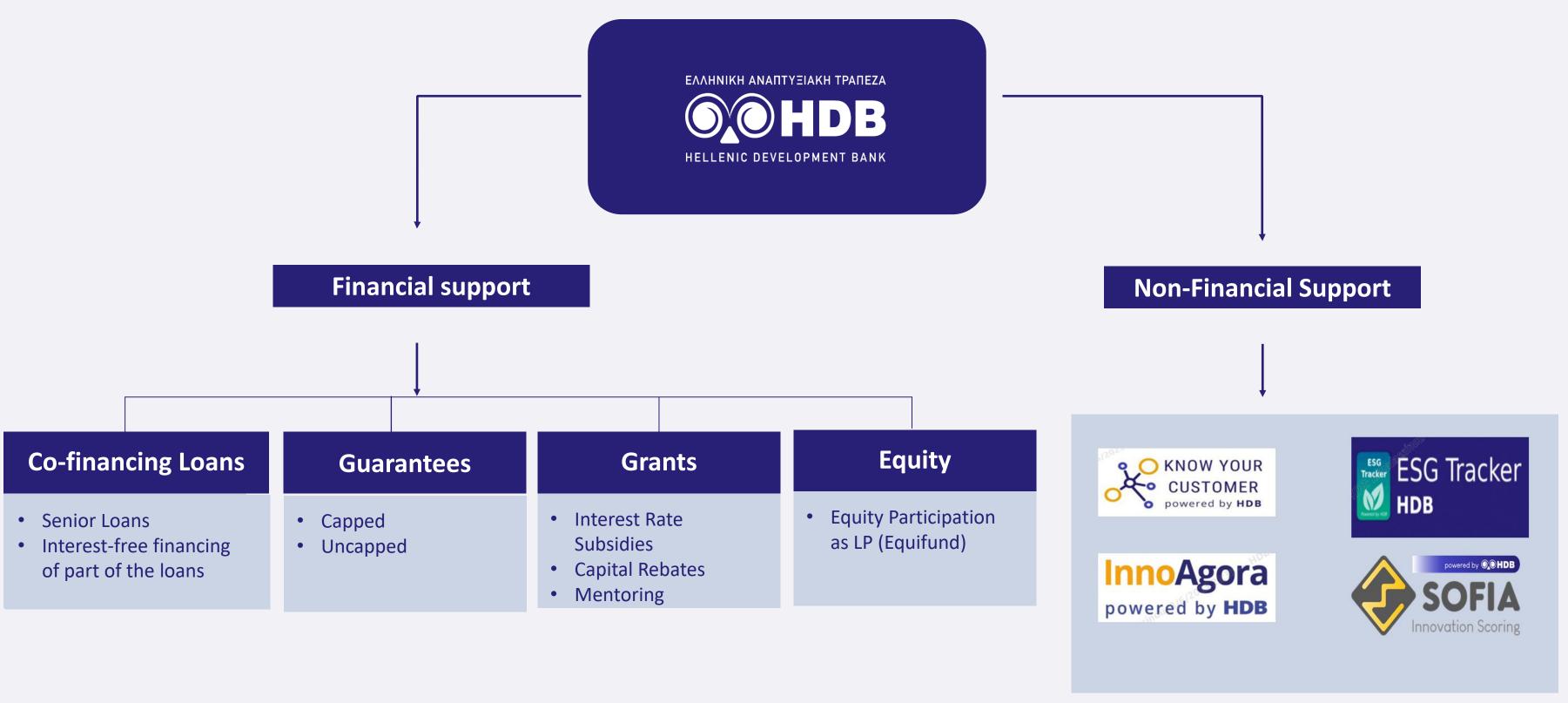
2023 HDB's performance



Strategic Axes



Two pillars of Support schemes





€ 3.9 bn. covering SMEs financial needs

Green Co-Financing Loans

Interest-free financing (40%) + Interest subsidy of 3% for 2 years Portfolio: 415 million Euros

Digital Co-financing Loans

Interest-free financing (40%) + Interest subsidy of 3% for 2 years Portfolio: 175 million Euros

Entrepreneurship Fund III (ΤΕΠΙΧ III): Loans Fund

Interest-free financing (40%) + Interest subsidy of 3% for 2 years Portfolio: 450 million euros

Agricultural Micro Loans

Interest-free Financing 50% + Full subsidy for 2 years + Mentoring subsidy Portfolio: 107 million Euros

Just Transition Loans Fund

Interest-free financing (50%) + Interest subsidy of 3% for 3 years Portfolio: 70 million euros

EAAHNIKH ANANTYEIAKH TPANEZA HELLENIC DEVELOPMENT BANK

Entrepreneurship Fund III (ΤΕΠΙΧ III): Guarantee Fund

Guarantees for loans to existing and newly established businesses Portfolio: 1.79 billion euros

Audio Visual production Guarantee Fund

Guarantees with zero guarantee fee Portfolio: 62.5 million euros

Innovation Guarantee Fund

Guarantees and 20% Capital rebate Portfolio: 140 million euros

Guarantees

Development Law Financial instrument (DELFi)

Guarantees for loans for Development Investments Portfolio: 500 million euros

HDB-TMEDE Guarantee Fund

Guarantees for loans to engineering-technical companies Portfolio: 67.4 million euros

Just Transition Guarantee Fund

Guarantees for loans to existing and newly established businesses Portfolio: 156 million euros

Know Your Customer (KYC) platform

Companies that used the platform 32.407





89.6%

Income <= €2 mil

82.9%

<u>With <= 10</u>

employees

22,1%

w/o Tax Certificate

5,7% w/o Insurance certificate

1,81%

Insolvent

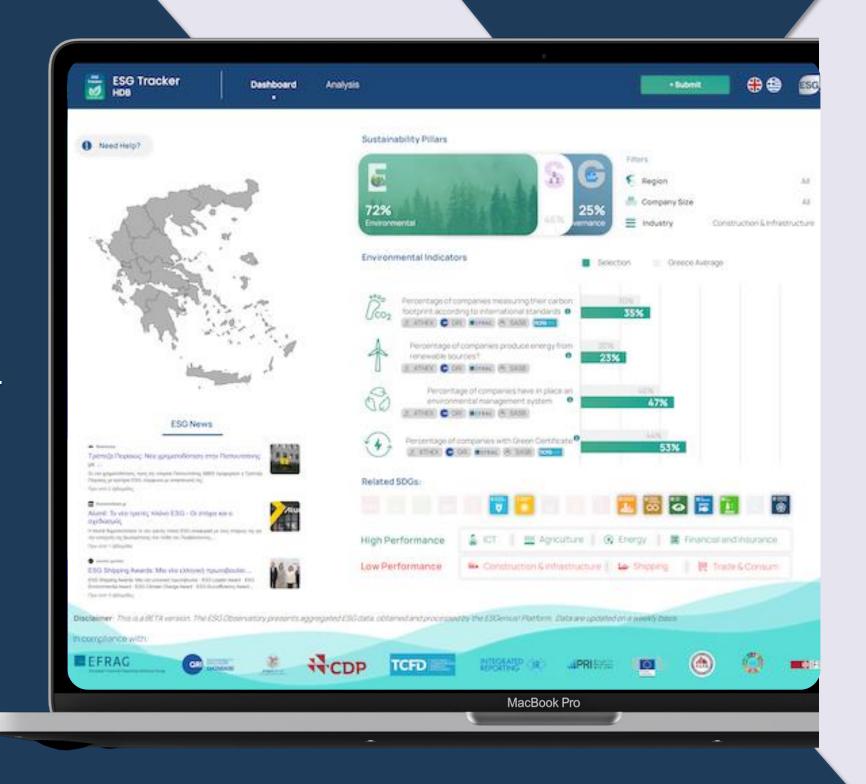
21,35%

Negative EBITDA





The first National Observatory for Small and Mediumsized Enterprises (SMEs) by the Hellenic Development Bank (HDB)







Why ESG Tracker by HDB?



ESG Tracker by HDB Performance Report

Upon verification of your submissions to ESG Tracker by HDB, you will receive a Performance Report in PDF format reflecting your ESG performance.



Awareness-building and training

Providing information, training, and promoting awareness among employees about ESG issues and sustainable practices.



Business Process Optimization

Enhancing day -to day practices that contribute to strategic planning and yield sustainable results for the user's organization.



Monitoring progress

Integrating ESG criteria with financial information provides stakeholders-including customers, investors, financial institutions, credit rating agencies and social institutions- with a comprehensive view of the company, enhancing its effectiveness.

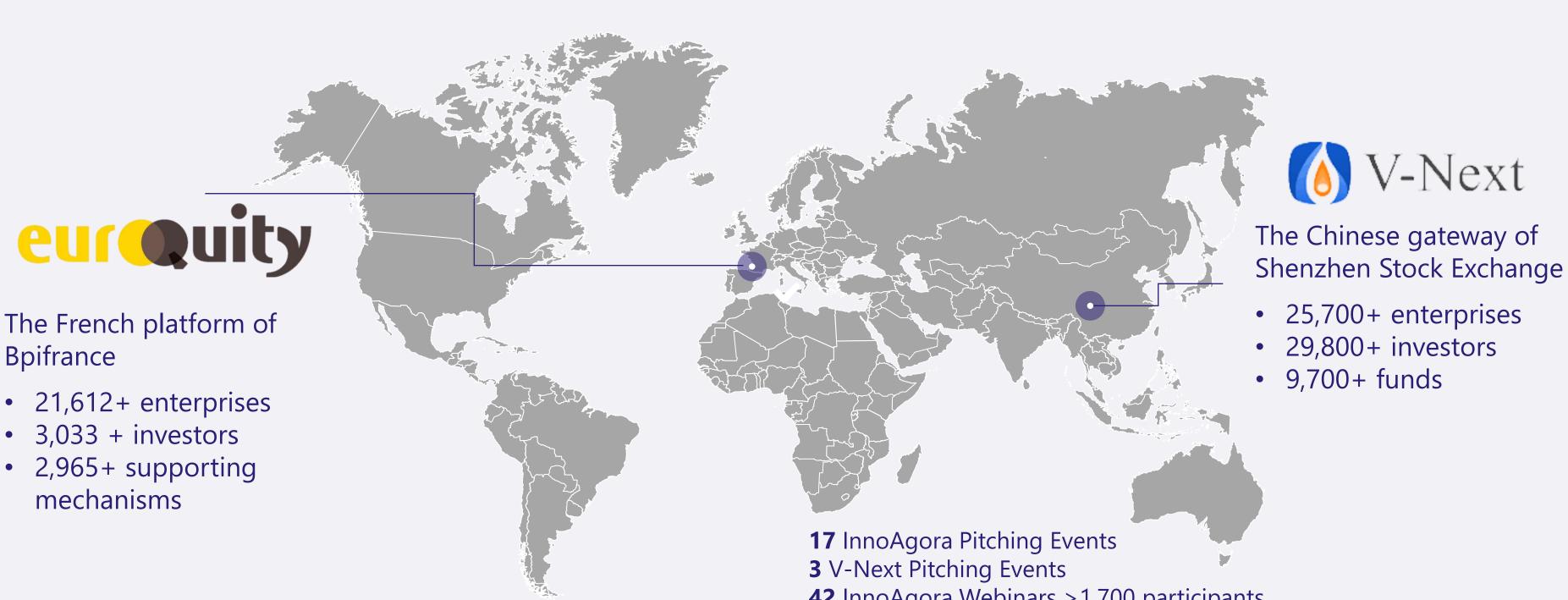


InnoAgora - 670+ free members



V-Next

InnoAgora is hosted in two internationally renowned platforms:





42 InnoAgora Webinars > 1,700 participants

120+ start ups pitched

>264 mil Fund raised

>460 investors

46 Matchmaking on going discussions



Thank you for your attention!

#HelpDoingBusiness







